

2.0x1.25mm SMD CHIP LED LAMP



ATTENTION

OBSERVE PRECAUTIONS FOR HANDLING **ELECTROSTATIC** DISCHARGE SENSITIVE **DEVICES**

Part Number: APHBM2012QBDCGKC

Blue Green

Features

- 2.0mmx1.25mm SMT LED, 0.45mm max. thickness.
- Bi -color, low power consumption.
- Wide viewing angle.
- Ideal for backlight and indicator.
- Package: 2000pcs / reel.
- Moisture sensitivity level : level 3.
- RoHS compliant.

Description

The Blue source color devices are made with InGaN Light Emitting Diode.

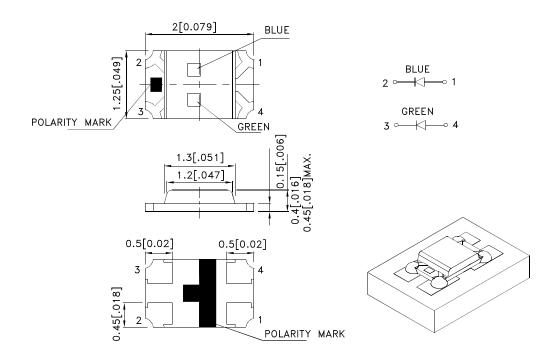
The Green source color devices are made with AlGaInP on GaAs substrate Light Emitting Diode.

Static electricity and surge damage the LEDS.

It is recommended to use a wrist band or anti-electrostatic glove when handling the LEDs.

All devices, equipment and machinery must be electrically grounded.

Package Dimensions



- 1. All dimensions are in millimeters (inches).
- 2. Tolerance is ±0.1(0.004") unless otherwise noted.
- 3. The specifications, characteristics and technical data described in the datasheet are subject to change without prior notice.

 4. The device has a single mounting surface. The device must be mounted according to the specifications.

SPEC NO: DSAJ4541 **REV NO: V.4** DATE: APR/19/2011 PAGE: 1 OF 6 APPROVED: WYNEC CHECKED: Allen Liu DRAWN: J.Yu ERP: 1203008819

Selection Guide

Part No.	Dice	Lens Type	lv (mcd) [2] @ 20mA		Viewing Angle [1]
		,,	Min.	Тур.	201/2
APHBM2012QBDCGKC	Blue (InGaN)	Water Clear	50	80	120°
	Green (AlGalnP)	Water Clear	30	55	

- Notes: 1. θ 1/2 is the angle from optical centerline where the luminous intensity is 1/2 of the optical peak value. 2. Luminous intensity/ luminous Flux: +/-15%.

Electrical / Optical Characteristics at TA=25°C

Symbol	Parameter	Device	Тур.	Max.	Units	Test Conditions
λpeak	Peak Wavelength	Blue Green	468 574		nm	IF=20mA
λD [1]	Dominant Wavelength	Blue Green	470 570		nm	I==20mA
Δλ1/2	Spectral Line Half-width	Blue Green	25 20		nm	I==20mA
С	Capacitance	Blue Green	100 15		pF	VF=0V;f=1MHz
VF [2]	Forward Voltage	Blue Green	3.3 2.1	4 2.5	V	I==20mA
lR	Reverse Current	Blue Green		50 10	uA	V _R = 5V

Notes:

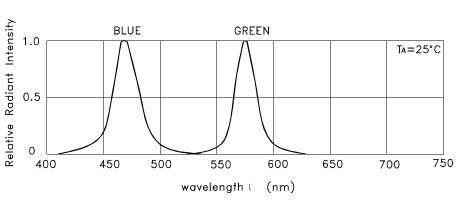
- 1.Wavelength: +/-1nm. 2. Forward Voltage: +/-0.1V.

Absolute Maximum Ratings at TA=25°C

Parameter	Blue	Green	Units		
Power dissipation	120	75	mW		
DC Forward Current	30	30	mA		
Peak Forward Current [1]	150	150	mA		
Reverse Voltage		V			
Operating Temperature	-40°C To +85°C				
Storage Temperature	-40°C To +85°C				

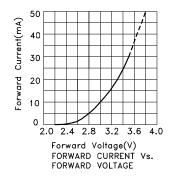
1. 1/10 Duty Cycle, 0.1ms Pulse Width.

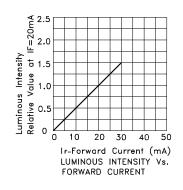
DATE: APR/19/2011 SPEC NO: DSAJ4541 **REV NO: V.4** PAGE: 2 OF 6 APPROVED: WYNEC **CHECKED: Allen Liu** DRAWN: J.Yu ERP: 1203008819

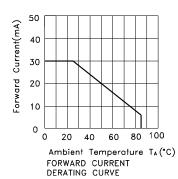


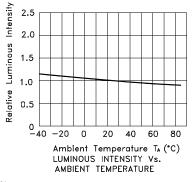
RELATIVE INTENSITY Vs. WAVELENGTH

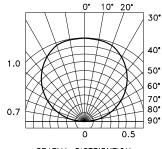
APHBM2012QBDCGKC Blue







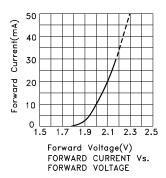


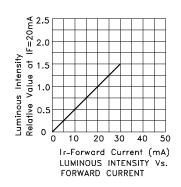


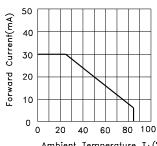
SPATIAL DISTRIBUTION

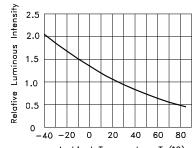
SPEC NO: DSAJ4541 REV NO: V.4 DATE: APR/19/2011 PAGE: 3 OF 6
APPROVED: WYNEC CHECKED: Allen Liu DRAWN: J.Yu ERP: 1203008819

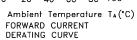
Green







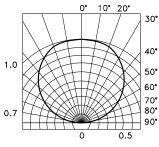






PAGE: 4 OF 6

ERP: 1203008819



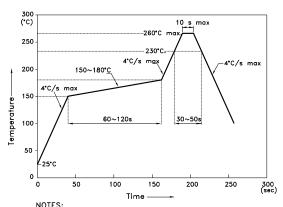
SPATIAL DISTRIBUTION

SPEC NO: DSAJ4541 REV NO: V.4 DATE: APR/19/2011
APPROVED: WYNEC CHECKED: Allen Liu DRAWN: J.Yu

APHBM2012QBDCGKC

Reflow soldering is recommended and the soldering profile is shown below. Other soldering methods are not recommended as they might cause damage to the product.

Reflow Soldering Profile For Lead-free SMT Process.



- NOTES:

 1.We recommend the reflow temperature 245°C(+/-5°C). The maximum soldering temperature should be limited to 260°C.

 2.Don't cause stress to the epoxy resin while it is exposed to high temperature.
- to high temperature.

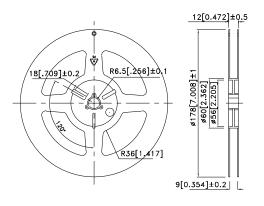
 3.Number of reflow process shall be 2 times or less.

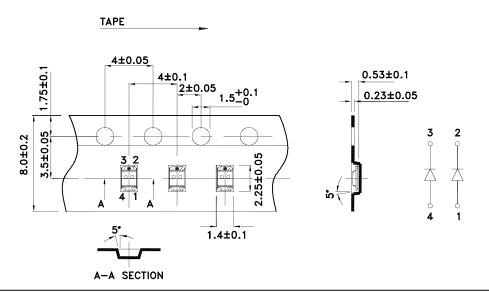
Recommended Soldering Pattern (Units: mm; Tolerance: ± 0.1)

90

Tape Dimensions (Units : mm)

Reel Dimension

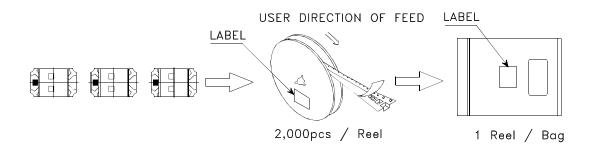


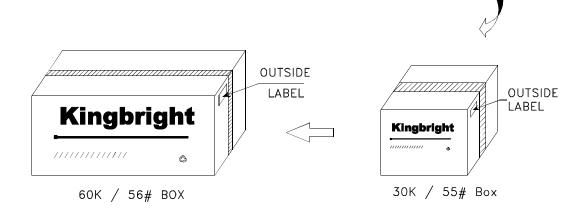


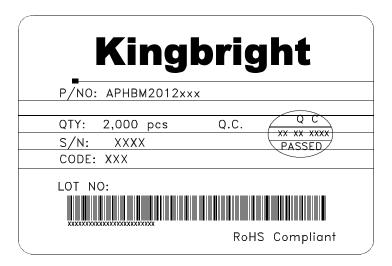
SPEC NO: DSAJ4541 APPROVED: WYNEC REV NO: V.4 CHECKED: Allen Liu DATE: APR/19/2011 DRAWN: J.Yu PAGE: 5 OF 6 ERP: 1203008819

PACKING & LABEL SPECIFICATIONS

APHBM2012QBDCGKC







SPEC NO: DSAJ4541 APPROVED: WYNEC REV NO: V.4 CHECKED: Allen Liu DATE: APR/19/2011 DRAWN: J.Yu PAGE: 6 OF 6 ERP: 1203008819