

Is Now Part of



ON Semiconductor®

To learn more about ON Semiconductor, please visit our website at www.onsemi.com

ON Semiconductor and the ON Semiconductor logo are trademarks of Semiconductor Components Industries, LLC dba ON Semiconductor or its subsidiaries in the United States and/or other countries. ON Semiconductor owns the rights to a number of patents, trademarks, copyrights, trade secrets, and other intellectual property. A listing of ON Semiconductor's product/patent coverage may be accessed at www.onsemi.com/site/pdf/Patent-Marking.pdf. ON Semiconductor reserves the right to make changes without further notice to any products herein. ON Semiconductor makes no warranty, representation or guarantee regarding the suitability of its products for any particular purpose, nor does ON Semiconductor assume any liability arising out of the application or use of any product or circuit, and specifically disclaims any and all liability, including without limitation special, consequential or incidental damages. Buyer is responsible for its products and applications using ON Semiconductor products, including compliance with all laws, regulations and safety requirements or standards, regardless of any support or applications information provided by ON Semiconductor. "Typical" parameters which may be provided in ON Semiconductor data sheets and/or specifications can and do vary in different applications and actual performance may vary over time. All operating parameters, including "Typicals" must be validated for each customer application by customer's technical experts. ON Semiconductor does not convey any license under its patent rights nor the rights of others. ON Semiconductor products are not designed, intended, or authorized for use as a critical component in life support systems or any EDA Class 3 medical devices or medical devices with a same or similar classification in a foreign jurisdiction or any devices intended for implantation in the human body. Should Buyer purchase or use ON Semiconductor products for any such unintended or unauthorized application, Buyer shall indemnify and hold ON Semiconductor and its officer



April 2016

FDC642P_F085

P-Channel PowerTrench® MOSFET -20V, -4A, 100m Ω


Features

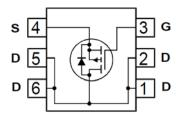
- Typ $R_{DS(on)}$ = 52.5m Ω at V_{GS} = -4.5V, I_D = -4A
- Typ $R_{DS(on)}$ = 75.3m Ω at V_{GS} = -2.5V, I_D = -3.2A
- Fast switching speed
- Low gate charge(6.9nC typical)
- High performance trench technology for extremely low R_{DS(on)}
- SuperSOTTM-6 package:small footprint(72% smaller than standard SO-8);low profile(1mm thick).
- RoHS Compliant
- Qualified to AEC Q101

Applications

- Load switch
- Battery protection
- Power management







MOSFET Maximum Ratings T_A = 25°C unless otherwise noted

Symbol	Parameter		Ratings	Units
V_{DSS}	Drain to Source Voltage		-20	V
V_{GS}	Gate to Source Voltage		±8	V
	Drain Current Continuous (V _{GS} = 4.5V)		-4	۸
ID	Pulsed		-20	Α
E _{AS}	Single Pulse Avalanche Energy (N	Note 1)	72	mJ
P_D	Power Dissipation		1.2	W
T _J , T _{STG}	Operating and Storage Temperature		-55 to +150	°C
$R_{\theta JC}$	Thermal Resistance Junction to Case		30	°C/W
$R_{\theta JA}$	Thermal Resistance Junction to Ambient, 1in ² copper pad area		103	°C/W

Package Marking and Ordering Information

Device Marking	Device	Package	Reel Size	Tape Width	Quantity
FDC642P	FDC642P_F085	SSOT-6	7"	8mm	3000 units

- 1: Starting T_J = 25°C, L = 14.1mH, I_{AS} = -3.2A 2: A suffix as "...F085P" has been temporarily introduced in order to manage a double source strategy as Fairchild has officially announced in Aug 2014.

Units

Max

Тур

Electrical Characteristics $T_A = 25^{\circ}C$ unless otherwise noted

Parameter

Off Characteristics								
B _{VDSS}	Drain to Source Breakdown Voltage	$I_D = -250 \mu A, V_G$	_S = 0V	-20	-	-	V	
I _{DSS}	Zero Gate Voltage Drain Current	$V_{DS} = -16V$,		-	-	-1	цΑ	
		$V_{GS} = 0V$	$T_A = 150^{\circ}C$	-	-	-250	μΑ	
loss	Gate to Source Leakage Current	$V_{CC} = +8V$	·	-	_	±100	nΑ	

Test Conditions

Min

On Characteristics

Symbol

$V_{GS(th)}$	Gate to Source Threshold Voltage	$V_{GS} = V_{DS}, I_{D} = -250 \mu A$	-0.4	-0.7	-1.5	V
r _{DS(on)}	Drain to Source On Resistance	$I_D = -4A, V_{GS} = -4.5V$	-	52.5	65	mΩ
		$I_D = -3.2A, V_{GS} = -2.5V$	-	75.3	100	
		$I_D = -4A$, $V_{GS} = -4.5V$ $T_J = 125^{\circ}C$	-	72.7	105	
g _{FS}	Forward Transconductance	$I_D = -4A$, $V_{DD} = -5V$	-	10	-	S

Dynamic Characteristics

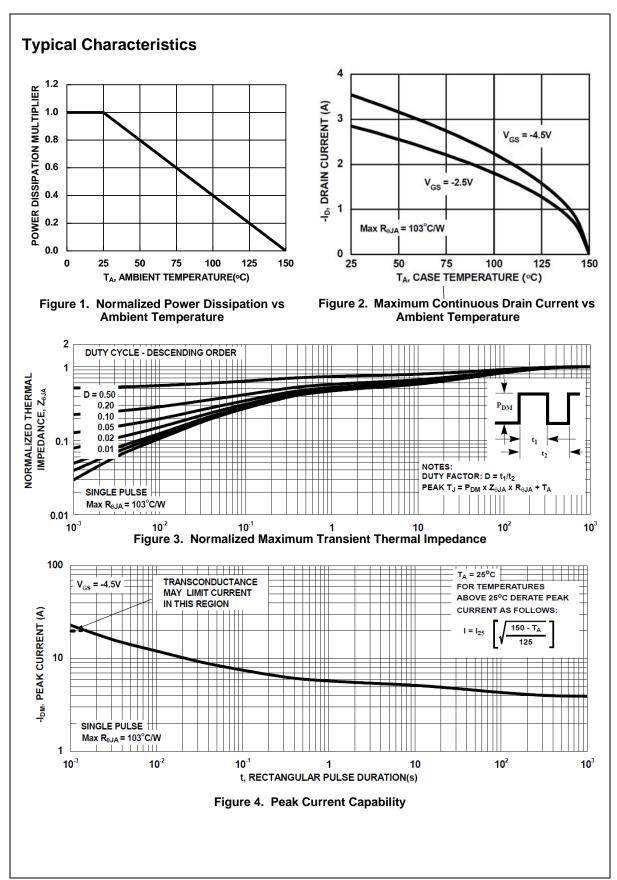
C _{iss}	Input Capacitance	10)/)/	V _{DS} = -10V, V _{GS} = 0V, -f = 1MHz		630	ı	pF
C _{oss}	Output Capacitance				160	-	pF
C _{rss}	Reverse Transfer Capacitance	1 = 1101112			65	-	pF
R_G	Gate Resistance	f = 1MHz	f = 1MHz		4.4	-	Ω
$Q_{g(TOT)}$	Total Gate Charge at -4.5V	$V_{GS} = 0 \text{ to } -4.5 \text{V}$	$V_{GS} = 0 \text{ to } -4.5V$ $V_{DD} = -10V$ $I_{D} = -4A$		6.9	9.0	nC
Q _{gs}	Gate to Source Gate Charge				1.2	-	nC
Q_{gd}	Gate to Drain "Miller" Charge		1 _D = 474	-	1.8	-	nC

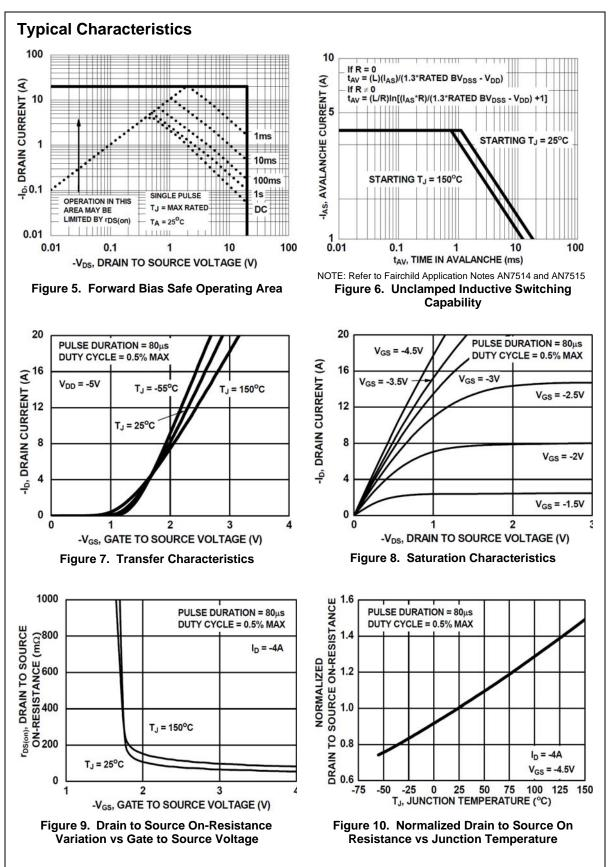
Switching Characteristics

t _{on}	Turn-On Time	V_{DD} = -10V, I_{D} = -1A V_{GS} = -4.5V, R_{GS} = 6 Ω	-	-	23	ns
t _{d(on)}	Turn-On Delay Time		-	7.3	-	ns
t _r	Rise Time		-	5.5	-	ns
t _{d(off)}	Turn-Off Delay Time		-	23.2	-	ns
t _f	Fall Time		-	9.6	-	ns
t _{off}	Turn-Off Time		-	-	53	ns

Drain-Source Diode Characteristics

V_{SD}	1Source to Drain Diode Voltage	I _{SD} = -1.3A	-	-	-1.25	\/
		$I_{SD} = -0.65A$	ı	ı	-1.0	v
t _{rr}	Reverse Recovery Time	$I_{SD} = -1.3A$, $dI_{SD}/dt = 100A/\mu s$	-	17	22	ns
Q _{rr}	Reverse Recovery Charge		ı	5.6	7.3	nC





Typical Characteristics

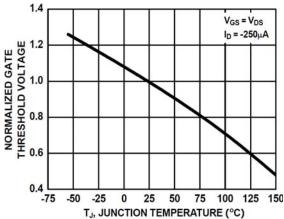


Figure 11. Normalized Gate Threshold Voltage vs
Junction Temperature

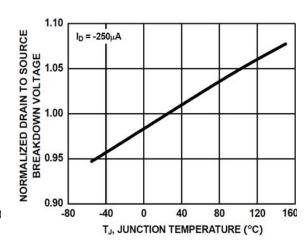


Figure 12. Normalized Drain to Source Breakdown Voltage vs Junction Temperature

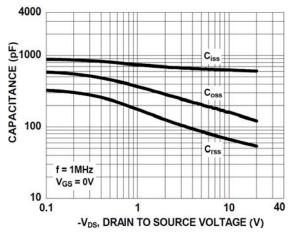


Figure 13. Capacitance vs Drain to Source Voltage

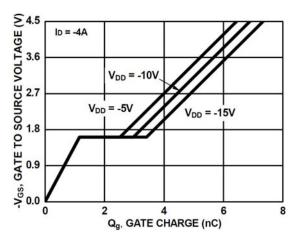
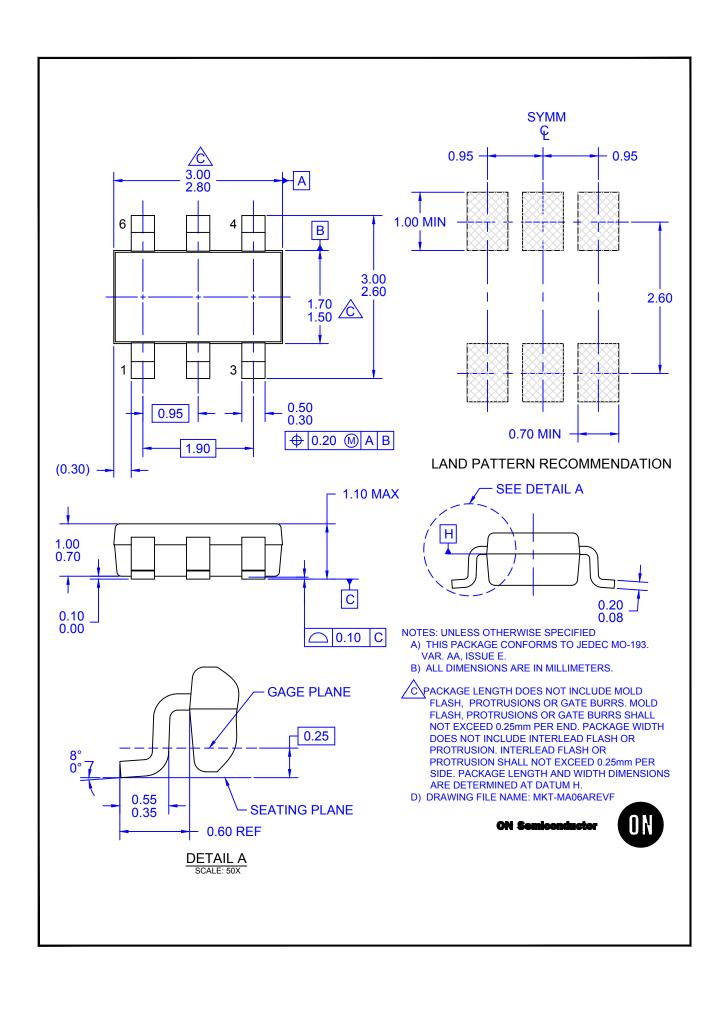


Figure 14. Gate Charge vs Gate to Source Voltage



ON Semiconductor and in are trademarks of Semiconductor Components Industries, LLC dba ON Semiconductor or its subsidiaries in the United States and/or other countries. ON Semiconductor owns the rights to a number of patents, trademarks, copyrights, trade secrets, and other intellectual property. A listing of ON Semiconductor's product/patent coverage may be accessed at www.onsemi.com/site/pdt/Patent-Marking.pdf. ON Semiconductor reserves the right to make changes without further notice to any products herein. ON Semiconductor assume any liability arising out of the application or use of any product or circuit, and specifically disclaims any and all liability, including without limitation special, consequential or incidental damages. Buyer is responsible for its products and applications using ON Semiconductor products, including compliance with all laws, regulations and safety requirements or standards, regardless of any support or applications information provided by ON Semiconductor. "Typical" parameters which may be provided in ON Semiconductor data sheets and/or specifications can and do vary in different applications and actual performance may vary over time. All operating parameters, including "Typicals" must be validated for each customer application by customer's technical experts. ON Semiconductor does not convey any license under its patent rights nor the rights of others. ON Semiconductor products are not designed, intended, or authorized for use as a critical component in life support systems or any FDA Class 3 medical devices or medical devices with a same or similar classification in a foreign jurisdiction or any devices intended for implantation in the human body. Should Buyer purchase or use ON Semiconductor products for any such unintended or unauthorized application, Buyer shall indemnify and hold ON Semiconductor and its officers, employees, subsidiaries, affiliates, and distributors harmless against all claims, costs, damages, and exp

PUBLICATION ORDERING INFORMATION

LITERATURE FULFILLMENT:

Literature Distribution Center for ON Semiconductor 19521 E. 32nd Pkwy, Aurora, Colorado 80011 USA Phone: 303-675-2175 or 800-344-3860 Toll Free USA/Canada Fax: 303-675-2176 or 800-344-3867 Toll Free USA/Canada Email: orderlit@onsemi.com N. American Technical Support: 800–282–9855 Toll Free USA/Canada
Europe, Middle East and Africa Technical Support: Phone: 421 33 790 2910
Japan Customer Focus Center
Phone: 81–3–5817–1050

ON Semiconductor Website: www.onsemi.com

Order Literature: http://www.onsemi.com/orderlit

For additional information, please contact your local Sales Representative